

# Theory of X-ray Scattering from Warm Dense Mixtures

Kathrin Wünsch, Jan Vorberger, and Dirk O. Gericke

Centre for Fusion, Space & Astrophysics, Department of Physics, University of Warwick, United Kingdom

#### Motivation

Warm dense matter (WDM) is often characterized as exhibiting both strongly coupled ions and partially degenerate electrons. This combination leads to big challenges in the theoretically description as standard plasma and solid state theories lose their applicability in the WDM region. The description is further complicated by the fact that the matter in naturally occurring WDM, like planets and stars, as well as in technology, like ICF and laser ablation, usually consists of a mixture of several elements. Experiments applying x-ray scattering have been established as a reliable diagnostic tool for WDM strongly enhancing our understanding. However, these experiments rely on well-founded theoretical models for the (dynamic) electron and the ion structure in WDM and are presently limited to WDM with single components or in simple conditions.

In this contribution, we present the theoretical framework to analyze the x-ray scattering signal from complex WDM consisting of several ionic species [1]. All interactions between the ions of the same and different species are fully taken into account. This novel approach allows us to analyze recent experiments that have moved from simple elements, like Be and Li [2-4], to more complex, composite matter such as CH or LiH [5,6]. The free electron feature is not affected by the different ion species. Thus, we will mainly concentrating on the elastic scattering feature which is characterised by the microscopic ion structure and the electron density around the ion (bound electrons and screening cloud). We will demonstrate that the elastic scattering feature is very sensitive to the ratio of materials in the probe volume. Thus, x-ray scattering can be applied to probe the mixing properties of materials in the WDM region. This has important implications for ICF research (ablator-fuel mixing) and planetary physics (demixing of hydrogen-helium). Moreover, full quantum simulations show that the inter-ionic forces, and thus the ionic structure, are much more complex than described by the linearly screened Coulomb potential when matter is not fully ionized [7].

#### References

- 1. K. Wünsch *et al.* EPL **94**, 25001 (2011).
- 2. S.H. Glenzer *et al.*, Phys. Rev. Lett. **90**, 175002 (2003).
- 3. S.H. Glenzer *et al.*, Phys. Rev. Lett. **98**, 065002 (2007).
- 4. E. García Saiz *et al.*, Nature Phys. **4**, 940 (2008).
- 5. A.L. Kritcher *et al.*, Science **322**, 69 (2008).
- 6. B. Barbrel *et al.*, Phys. Rev. Lett. **102**, 165004 (2009).
- 7. K. Wünsch *et al.*, Phys. Rev. E **79**, 010201(R) (2009).
- 8. J. Chihara, J. Phys. F: Met. Phys. **17**, 295 (1987).
- 9. J. Chihara, J. Phys.: Condens. Matter **12**, 231 (2000).
- 10. G. Gregori *et al.*, Phys. Rev. E **67**, 026412 (2003).
- 11. K. Wünsch *et al.*, Phys. Rev. E **77**, 056404 (2008).

### Generalised electronic structure for multi-component plasmas

Consider a partially ionised plasma with bound and free electrons coupled with  $\sum N_a$  nuclei of several ion species a.

• total electron density  $\rightarrow$  core electrons  $\varrho_c$  & free-electrons  $\varrho_f$ 

$$\varrho_e(\mathbf{k}, t) = \varrho_c(\mathbf{k}, t) + \varrho_f(\mathbf{k}, t) = \sum_{a} \varrho_c^a(\mathbf{k}, t) + \varrho_f(\mathbf{k}, t)$$

• intermediate scattering functions for multiple components

$$F_{ab} = \langle \varrho_a(\mathbf{k}, t) \varrho_b(-\mathbf{k}, 0) \rangle$$

• total electronic dynamic structure factor

$$S_{ee}^{tot}(\mathbf{k}, \omega) = \frac{1}{2\pi N_a} \int F_{ee}^{tot}(\mathbf{k}, t) e^{i\omega t} dt$$

Following the steps as described by Chihara [8,9], we obtain the total structure factor.

#### Result for one ion species:

(for light elements neglecting the core excitations)

$$S_{ee}^{tot}(\mathbf{k}, \omega) = \underbrace{Z_f S_{ee}^0(\mathbf{k}, \omega)}_{\text{electron feature}} + \underbrace{|f_i(k) + q(k)|^2 S_{ii}(\mathbf{k}, \omega)}_{\text{ion feature}}$$

• electron feature: scattering contribution of free electrons

• ion feature: describes electrons co-moving with the ions:  $f_i(k)$  - atomic form factor q(k) - screening cloud

#### Result for two ion species:

$$S_{ee}^{tot}(k,\omega) = [f_1 + q_1]^2 \frac{n_1}{n} S_{11}(k,\omega) + [f_2 + q_2]^2 \frac{n_2}{n} S_{22}(k,\omega)$$

$$+ 2 [f_1 f_2 + q_1 q_2 + f_1 q_2 + f_2 q_1] \frac{\sqrt{n_1 n_2}}{n} S_{12}(k,\omega)$$

$$+ Z_f S_{ee}^0 + \text{core excitations}$$

#### The generalisation to multiple ion species leads to:

- consideration of all mutual correlations of the several ion species, characterised by the partial structure factors  $S_{ab}(k,\omega)$ , weighted statistically by the densities
- occurrence of several atomic form factors and screening functions according to the ion species

Total electronic structure factor for multiple ion species [1]:

$$S_{ee}^{\text{tot}}(\mathbf{k},\omega) = \underbrace{\sum_{a,b} \frac{\sqrt{n_a n_b}}{n} \left[ f_a(\mathbf{k}) + q_a(\mathbf{k}) \right] \left[ f_b(\mathbf{k}) + q_b(\mathbf{k}) \right] S_{ab}(\mathbf{k},\omega) + \underbrace{Z_f S_{ee}^0(\mathbf{k},\omega)}_{\text{electron feature}} + \underbrace{\sum_{a} \frac{n_a}{n} \int Z_B^a \tilde{S}^{c_a e}(k,\omega - \omega') S_{S_a}(k,\omega') d\omega'}_{\text{core excitations}}$$

## Theoretical scattering spectrum

To generate a theoretical scattering spectrum for the x-ray scattering process comparable to experimental results, the finite bandwith of the beam as well as the finite resolution of the detector have to be taken into account [10]. Furthermore, the uncertainty regarding the scattered angle and thus the wave number has to be considered. Therefore, the dynamic structure factor is convoluted with a weighting function, here a normalized gaussian, for the energy as well as the wavenumber:

$$S_{ee}^{\exp}(k,\omega) = S_{ee}(k,\omega) * g(\omega) * g(k)$$
 with gaussian weighting function  $g(\omega) = \frac{1}{\sqrt{2\pi}\sigma} \exp\left(-\frac{(\omega - \omega')^2}{2\sigma^2}\right)$ .

Methods for the calculation of  $S_{ee}^{\text{tot}}(k,\omega)$ :

Ion feature: strongly coupled ions + degenerate electrons [7,11]
a) ab initio simulations - DFT-MD

⇒ + full quantum description− high computational demand

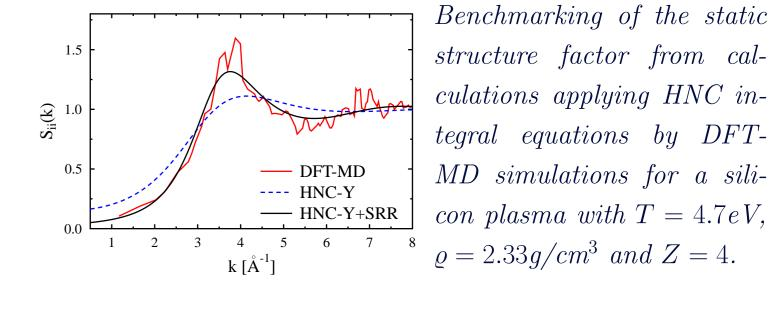
b) classical integral equations (HNC)
Interaction potential: Yukawa with short range repulsion

$$V_{ab}^{Y+SRR}(r) = \frac{e_a e_b}{4\pi\epsilon_0 r} e^{-\kappa r} + \left(\frac{c}{r}\right)^4$$

- $\Rightarrow$  + high numerical efficiency
  - classical approach

**Electron feature:** weakly coupled degenerate electrons well described by random phase approximation – RPA

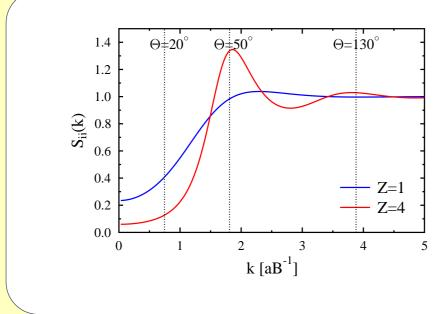
Core excitations: negligible for low Z materials



#### Our x-ray scattering code includes:

- various ionic structure theories, including HNC with different effective interaction potentials
- multi-component effects with consideration of all mutual correlations
- free electron contribution in RPA
- finite spectral bandwidth of detector

# Collective vs. non-collective spectrum of a Carbon plasma



Static structure factor of a carbon plasma with T = 1eV and  $\varrho = 2.2g/cm^3$  calculated with HNC method using a Yukawa model for two different ionization states.

Non-collective scattering

—— Z=4

# Non-collective scattering

- inelastic Compton scattering  $\rightarrow$  velocity distribution  $(n_e/T_e)$
- elastic Rayleigh Peak  $\rightarrow$  bound electrons  $(Z_B)$

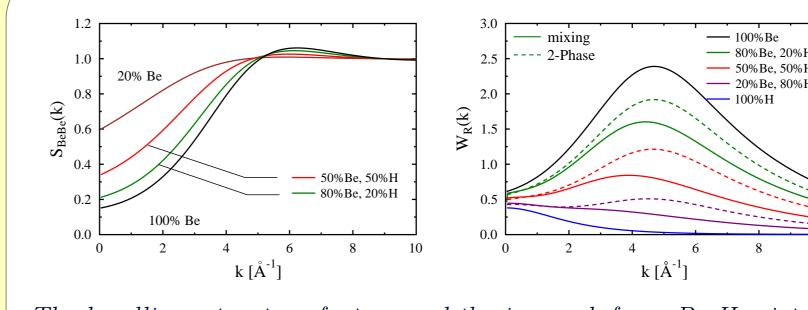
# g Collective scattering

- inelastic free electrons  $\rightarrow$  plasma oscillations  $(n_e)$
- elastic bound electrons  $\rightarrow$  ionic structure  $(Z_B/T_e)$

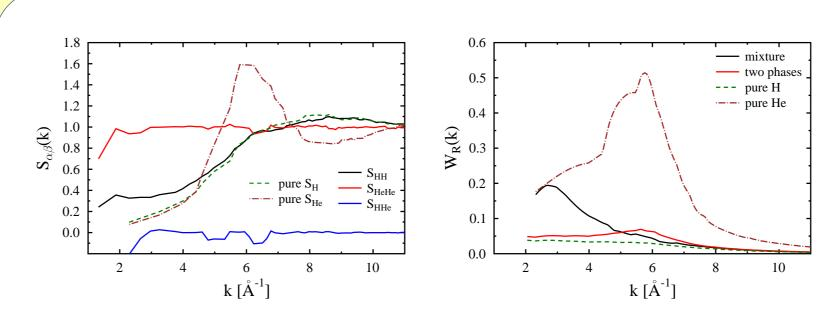
Collective scattering

Energy shift [eV]

—— Z=4



The beryllium structure factors and the ion peak for a Be-H mixture comparing results from a 2-phase model with a completely mixed plasma at  $T = 1.5 \times 10^5 \, K$  and  $n_e \approx 8 \times 10^{24} \, cm^{-3}$ .



DFT-MD results for the partial structure factors  $S_{\alpha\beta}(k)$  and the ion peaks  $W_R(k)$  for a He-H mixture in comparison with results for pure He and H gas  $(T=10^4 K \text{ and } n_e=10^{24} \text{cm}^{-3})$ .

# X-ray Thomson scattering as a probe for mixtures and mixing

• beryllium, as a low-atomic-number material, is used as a capsule element in ICF

BERYLLIUM-HYDROGEN-MIXTURES

- the capsule performance depends on the Be-H mixing
- a warm dense matter state occurs during the compression of the fuel
- the strength of the ion feature varies with the Be/H content
- the strength of the ion feature varies between a 2-phase model and a completely mixed plasma consisting of Be and H ions

#### HELIUM-HYDROGEN-MIXTURE

- He-H mixtures naturally occur in astrophysical objects, e.g. giant gas planets (Jupiter)
- mixture consists of 7.6 % atomic helium and 92.4% fully ionised hydrogen (Jupiter conditions)
- possibility of phase separation and additional layer boundary inside the planet
- the ion feature varies between model with two separate phases and a completely mixed plasma

#### In conclusion:

⇒ x-ray Thomson scattering is an applicable method to probe dense plasmas for mixing properties



Energy shift [eV]

 $2.5 \mid \Theta = 130^{\circ}$ 

• higher precision measurements necessary for a more accurate spectrally resolved x-ray scattering spectrum and a better signal-to-noise ratio

Theoretical x-ray scattering spectra for various scattering angles for the carbon plasma. In the non-collective scattering regime an energy

bandwidth of  $\Delta\omega = 20\,eV$  is used, whereas in forward scattering a bandwidth of  $\Delta\omega = 2\,eV$  or less is required to resolve the plasmon peak.

Energy shift [eV]

⇒ future use of FEL/XFEL facilities will allow such high precision measurements to study ion acoustic modes, determine temperature equilibration and thermodynamic properties in high energy density plasmas