## Operating Instructions for the probe PH MASDVT850W6 BL7 103RH-17O (H13895/0001)

<i>low frequency range</i> (with short cut)	<i>high frequency range</i> (with 10pF serial capacitor)
21 – 93 MHz	73 – 117 MHz

- 1. Unscrew (but don't remove) 4 screws at the flange of the *shielding tube* and remove the tube
- 2. In case of operating in the lower X-range (21...93MHz) it is necessary to install a *short cut* as shown in figure 1
- In the other case in the upper X-range (73...117MHz) install a 10pF serial capacitor as shown in figure 2
- 3. Slide on the shielding tube and lock it





Figure 1: low range modification






Figure 2: high range modification